2022 EADA Survey

Institution: (211981)

Screening Questions

Please answer these questions carefully as your responses will determine which subsequent data entry screens are appropriate for your institution.

1. How will you report Operating (Game-day) Expenses?

By Team O Per Participant

2. Select the type of varsity sports teams at your institution.

- Men's Teams
- Women's Teams
- Coed Teams

3. Do any of your teams have assistant coaches?

۲	Yes	
	\checkmark	Men's Teams
		Women's Teams
	\checkmark	Coed Teams
0	No	

If you save the data on this screen, then return to the screen to make changes, note the following:

- If you select an additional type of team remember to include associated data for that type of team on subsequent screens;
- If you delete a type of team but have already entered associated data on other screens, all associated data for that type of team will be deleted from subsequent

screens. However, because the survey system has to recalculate the totals, you must re-save every screen.

Sports Selection - Men's, Women's and Coed Teams

Select the varsity sports teams at your institution.

Sport	Men's	Women's	Coed	Sport	Men's	Women's	Coed
Archery				Badminton			
Baseball	\checkmark			Basketball	\checkmark	\checkmark	
Beach Volleyball				Bowling			
Cross Country	\checkmark			Diving			
Equestrian				Fencing			
Field Hockey		\checkmark		Football			
Golf				Gymnastics			
 Ice Hockey				Lacrosse	\checkmark	\checkmark	<u> </u>
Rifle				Rodeo			
Rowing				Sailing			
Skiing				Soccer	\checkmark	\checkmark	
Softball		\checkmark		Squash			
Swimming				Swimming and Diving (combined)			
Synchronized Swimming				Table Tennis			
Team Handball				Tennis			

10/10/22, 1.10 I W		۷.	UZZ LAUA U	лусу	
Track and Field (Indoor)		Track and Field (Outdoor)			
Track and Field and Cross Country (combined)		Volleyball		V	
Water Polo		Weight Lifting			
Wrestling		Other Varsity Sports (Specify sports in the caveat box.)*			

Caveat (Specify Other Varsity Sports):

*Use the caveat to list the "Other Varsity Sports" if you checked the box above. You should only include intercollegiate varsity sports in your EADA disclosures. *The caveat on this screen is for internal use and does not appear on the EADA Dissemination Website (public site). If you want information to appear on the public site, enter it on the Athletic Participation screen.

Delaware Valley University has two co-ed Equestrian teams. Dressage is	
represented under "Equestrian". Hunt Seat is represented under "Other Sports".	

- If you save the data on this screen, then return to the screen to make changes, note the following:
- If you select an additional team remember to include associated data for that sport on subsequent screens;
- 2) If you delete a sport but have already entered associated data on other screens, all associated data for that sport will be deleted from subsequent screens. However, because the survey system has to recalculate the totals, you must re-save every screen.

Athletics Participation - Men's, Women's and Coed Teams

Enter the number of participants as of the day of the first scheduled contest.

10/13/22, 1:00 PM

2022 EADA Survey

10/13/22, 1:00 PM	2022 EA!	DA Survey
Varsity Teams	Men's Teams	Women's Teams
Baseball	37	
Basketball	17	13
Cross Country	4	5
Field Hockey		18
Football	138	
Golf	11	
Lacrosse	32	17
Soccer	30	27
Softball		18
Track and Field (Indoor)	13	16
Track and Field (Outdoor)	20	17
Volleyball		12
Wrestling	29	9
Total Participants Men's and Women's Teams	331	152
	Coed Tea	ams
Varsity Teams	# Men	# Women

10/13/22, 1:00 PM Equestrian	2022 EADA	Survey 20
Other Sports	2	30
Total Participants Coed Teams	3	50
Grand Total Participants	Men	Women
Grand Total Participants	334	202

Caveat:

(For each men's or women's team that includes opposite sex participants, specify the number of male and the number of female students on that team in this caveat box. This does not apply for coed teams. Additionally, provide any other clarifying information here.)

If you save the data on this screen, then return to the screen to make changes, please note you must re-save every screen because the survey system has to recalculate the totals.

Head Coaches - Men's Teams

For each men's team, indicate whether the head coach is male or female, was assigned to the team on a full-time or part-time basis, and whether the coach was employed by the institution on a full-time basis or on a part-time or volunteer basis, by entering a 1 in the appropriate field.

The Swimming and Diving (combined) fields allow up to 2 head coaches. The Track and Field and Cross Country (combined) fields allow up to 3.

Male Head Coaches

Female Head Coaches

Varsity Teams	Assigned Assigned Full- Part- to Team to Team Time Time on a on a InstitutionInstitution Full- Part- EmployeeEmployee Time Time or Basis Basis Volunteer	Assigned Assigned Full- Part- to Team to Team Time Time on a on a InstitutionInstitution Full- Part- EmployeeEmployee Time Time or Basis Basis Volunteer	Total Head Coaches
Baseball			1
Basketball			1
Cross Country			1
Football			1
Golf			1
Lacrosse			1
Soccer			1
Track and Field (Indoor)			1
Track and Field (Outdoor)			1
Wrestling			1
Coaching Position Totals	6 4 10 0		10
CAVEAT			

Head Coaches - Women's Teams

For each women's team, indicate whether the head coach is male or female, was assigned to the team on a full-time or part-time basis, and whether the coach was employed by the institution on a full-time basis or on a part-time or volunteer basis, by entering a 1 in the appropriate field.

The Swimming and Diving (combined) fields allow up to 2 head coaches. The Track and Field and Cross Country (combined) fields allow up to 3.

	Male Head Coaches	Female Head Coaches	
Varsity Teams	Assigned Assigned Full- Part- to Team to Team Time Time on a on a InstitutionInstitution Full- Part- EmployeeEmployee Time Time or Basis Basis Volunteer	Assigned Assigned Full- Part- to Team to Team Time Time on a on a InstitutionInstitution Full- Part- EmployeeEmployee Time Time or Basis Basis Volunteer	Total Head Coaches
Basketball			1
Cross Country			1
Field Hockey			1
Lacrosse			1
Soccer			1
Softball			1
Track and Field (Indoor)			

Track and

Field (Outdoor)			1
Volleyball			1
Wrestling			1
Coaching Position Totals	1 3 4 0	4 2 5 1	10
CAVEAT			

Head Coaches - Coed Teams

For each coed team, indicate whether the head coach is male or female, was assigned to the team on a full-time or part-time basis, and whether the coach was employed by the institution on a full-time basis or on a part-time or volunteer basis, by entering a 1 in the appropriate field.

The Swimming and Diving (combined) fields allow up to 2 head coaches. The Track and Field and Cross Country (combined) fields allow up to 3.

	Male Head Coaches	Female Head Coaches	
Varsity Teams	Assigned Assigned Full- Part- to Team to Team Time Time on a on a InstitutionInstitution Full- Part- EmployeeEmployee Time Time or Basis Basis Volunteer	Assigned Assigned Full- Part- to Team to Team Time Time on a on a InstitutionInstitution Full- Part- EmployeeEmployee Time Time or Basis Basis Volunteer	Total Head Coaches
Equestrian			1
Other Sports			1
Coaching Position	0 1 1 0	0 1 1 0	2

~	
CAVEAT	

Head Coaches' Salaries - Men's, Women's and Coed Teams

Enter only salaries and bonuses that your institution pays head coaches as compensation for coaching. Do not include benefits on this screen.

Do not include volunteer coaches in calculating the average salary and the Full-Time Equivalent (FTE) Total.

For help calculating the FTE total click on the Instructions link on this screen.

	Men's Teams	Women's Teams	Coed Teams	
Average Annual Institutional Salary per Head Coaching Position (for coaching duties only)	38,499	33,821	10,500	
Number of Head Coaching Positions Used to Calculate the Average	10	10	2	
Number of Volunteer Head Coaching Positions (Do not include these coaches in your salary or FTE calculations.)	0	0	0	
Average Annual Institutional Salary per Full-time equivalent (FTE)	55,474	46,585	42,000	
Sum of Full-Time Equivalent (FTE) Positions Used to Calculate the Average	6.94	7.26	0.50	

CAVEAT

Assistant Coaches - Men's Teams

For each men's team, indicate whether the assistant coach is male or female, was assigned to the team on a full-time or part-time basis, and whether the coach was employed by the institution on a full-time basis or on a part-time or volunteer basis, by entering a 1 in the appropriate field.

	Male Assistant Coaches	Female Assistant Coaches	
Varsity Teams	Assigned Assigned Full- Part- to Team to Team Time Time on a on a InstitutionInstitution Full- Part- EmployeeEmployee Time Time or Basis Basis Volunteer	Assigned Assigned Full- Part- to Team to Team Time Time on a on a InstitutionInstitution Full- Part- EmployeeEmployee Time Time or Basis Basis Volunteer	Total Assistant Coaches
Baseball			
Basketball	2 2		2
Cross Country			2
Football	4 3 4 3		7
Golf			0
Lacrosse	2 2		2
Soccer			1
Track and Field,Indoor	2 2		2

Track and

https://surveys.ope.ed.gov/athletics/#/read-only-survey/211981/all?authToken=eyJhbGciOiJIUzI1NiIsInR5cCI6IkpXVCJ9.eyJ1bmlxdWVfbmFtZSI6Ik... 10/23

Field (Outdoor)	2 2	2
Wrestling		1
Coaching Position Totals	4 16 4 16	20
CAVEAT		k

Assistant Coaches - Women's Teams

For each women's team, indicate whether the assistant coach is male or female, was assigned to the team on a full-time or part-time basis, and whether the coach was employed by the institution on a full-time basis or on a part-time or volunteer basis, by entering a 1 in the appropriate field.

	Male Assistant Coaches	Female Assistant Coaches	
Varsity Teams	Assigned Assigned Full- Part- to Team to Team Time Time on a on a InstitutionInstitution Full- Part- EmployeeEmployee Time Time or Basis Basis Volunteer	Assigned Assigned Full- Part- to Team to Team Time Time on a on a InstitutionInstitution Full- Part- EmployeeEmployee Time Time or Basis Basis Volunteer	Total Assistant Coaches
Basketball		2 2	2
Cross Country	2 2		2
Field Hockey			
Lacrosse			1

Soccer			1
Softball			1
Track and Field (Indoor)			3
Track and Field (Outdoor)	2 2		3
Volleyball			1
Wrestling			2
Coaching Position Totals		0 9 0 9	17
CAVEAT			

Assistant Coaches - Coed Teams

For each coed team, indicate whether the assistant coach is male or female, was assigned to the team on a full-time or part-time basis, and whether the coach was employed by the institution on a full-time basis or on a part-time or volunteer basis, by entering a 1 in the appropriate field.

Male Assistant Coaches

Female Assistant Coaches

Varsity Teams	•		Full- Time InstitutionIn EmployeeEr		Assigned to Team on a Full- Time	on a	Full- Time Institutionl Employeel		Total Assistant Coaches
	Basis	Basis	Vo	olunteer	Basis	Basis	Ŋ	/olunteer	obaciles

Equestrian		1
Other Sports		2
Coaching Position Totals	0 3 3 0	3
CAVEAT		

Assistant Coaches' Salaries - Men's, Women's and Coed Teams

Enter only salaries and bonuses that your institution pays assistant coaches as compensation for coaching. Do not include benefits on this screen. Do not include volunteer coaches in calculating the average salary and the Full-Time Equivalent (FTE) Total. For help calculating the FTE total click on the Instructions link on this screen.

	Men's Teams	Teams	Coed Teal.1s		
Average Annual Institutional Salary per Assistant Coaching Position (for coaching duties only)	15,512	2,125	4,750	х •	
Number of Assistant Coaching Positions Used to Calculate the Average	20	17	3		
Number of Volunteer Assistant Coaching Positions (Do not include these coaches in your salary or FTE calculations.)	0	0	0		
Average Annual Institutional Salary per Full-time equivalent (FTE)	40,343	25,087	28,500		
Sum of Full-Time Equivalent (FTE) Positions Used to Calculate the Average	7.69	1.44	0.50		

CAVEAT

Athletically Related Student Aid - Men's, Women's and Coed Teams

Athletically related student aid is any scholarship, grant, or other form of financial assistance, offered by an institution, the terms of which require the recipient to participate in a program of intercollegiate athletics at the institution. Other student aid, of which a student-athlete simply happens to be the recipient, is not athletically related student aid. If you do not have any aid to report, enter a 0.

	Men's Teams	Women's Teams	Coed Teams	Total
Amount of Aid	0	0	0	0
Ratio (percent)	0	0	0	100%
CAVEAT				

Recruiting Expenses - Men's, Women's and Coed Teams

Recruiting expenses are all expenses an institution incurs attributable to recruiting activities. This includes, but is not limited to, expenses for lodging, meals, telephone use, and transportation (including vehicles used for recruiting purposes) for both recruits and personnel engaged in recruiting, and other expenses for official and unofficial visits, and all other expenses related to recruiting. If you do not have any recruiting expenses to report, enter a 0.

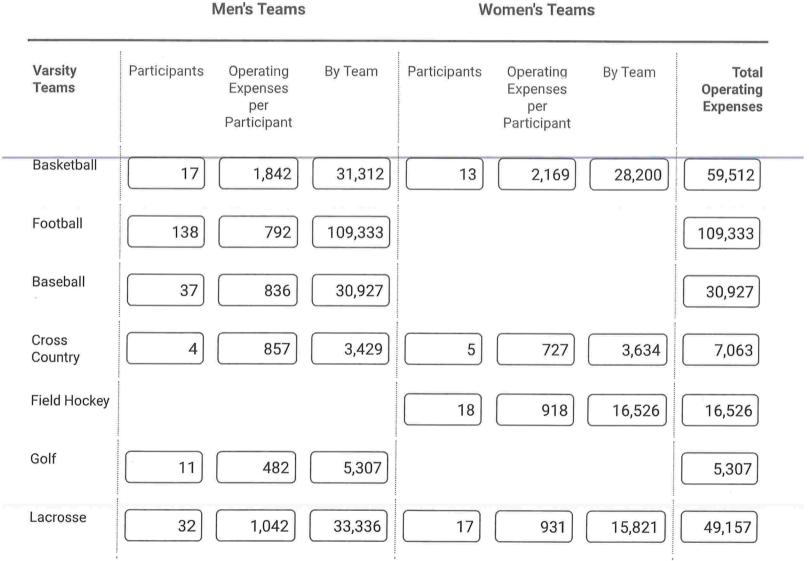
	Men's Teams	Women's Teams	Coed Teams	Total
Total	27,261	20,581	4,151	51,993

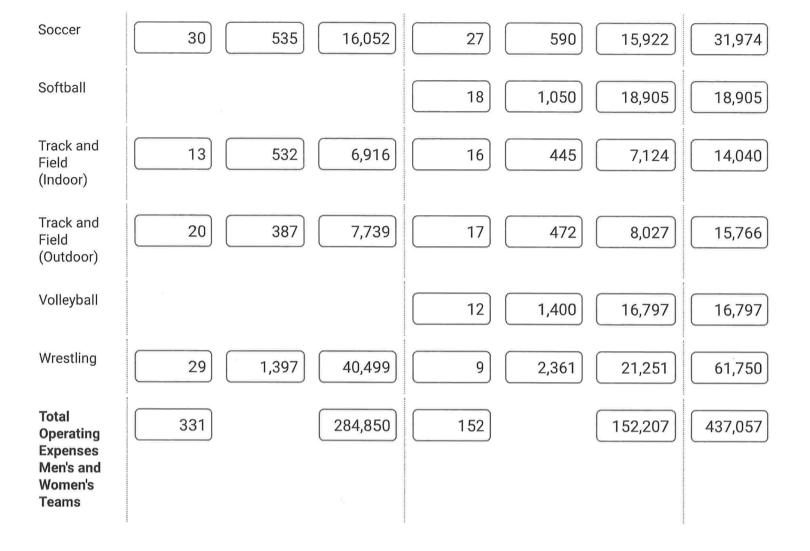
https://surveys.ope.ed.gov/athletics/#/read-only-survey/211981/all?authToken=eyJhbGciOiJIUzI1NiIsInR5cCl6IkpXVCJ9.eyJ1bmlxdWVfbmFtZSI6Ik... 14/23

Operating (Game-Day) Expenses - Men's, Women's and Coed Teams by Team

Operating expenses are all expenses an institution incurs attributable to home, away, and neutral-site intercollegiate athletic contests (commonly known as "game-day expenses"), for (A) Lodging, meals, transportation, uniforms, and equipment for coaches, team members, support staff (including, but not limited to team managers and trainers), and others; and (B) Officials.

For a sport with a men's team and a women's team that have a combined budget, click here for special instructions. Report actual numbers, not budgeted or estimated numbers. Please do not round beyond the next dollar.

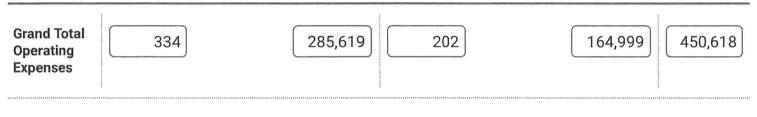




Coed Teams

		Men	-	_	Women		
Varsity Teams	Participants	Operating Expenses per Participant	By Team	Participants	Operating Expenses per Participant	By Team	Total Operating Expenses
Equestrian	1	251	251	20	251	5,025	5,276
Other Sports	2	259	518	30	259	7,767	8,285
Total Operating Expenses of Coed Teams	3		769	50		12,792	13,561

Grand Total Operating Expenses



CAVEAT

Note: This screen is for game-day expenses only.

Total Expenses - Men's, Women's and Coed Teams

Enter all expenses attributable to intercollegiate athletic activities. This includes appearance guarantees and options, athletically related student aid, contract services, equipment, fundraising activities, operating expenses, promotional activities, recruiting expenses, salaries and benefits, supplies, travel, and any other expenses attributable to intercollegiate athletic activities.

Report actual numbers, not budgeted or estimated numbers. Please do not round beyond the next dollar.

Varsity Teams	Men's Teams	Women's Teams	Total
Basketball	126,958	125,376	252,334
Football	565,422		565,422
Baseball	131,860		131,860
Cross Country	7,121	4,459	11,580
Field Hockey		96,232	96,232
Golf	8,571		8,571

Lacrosse

	146,340	84,507	230,847
Soccer	103,142	82,964	186,106
Softball		104,692	104,692
Track and Field (Indoor)	21,483	39,828	61,311
Track and Field (Outdoor)	21,483	39,828	61,311
Volleyball		28,262	28,262
Wrestling	132,440	71,927	204,367
Total Expenses of all Sports, Except Football and Basketball,Combined	572,440	552,699	1,125,139
(Men's and Women's Teams)			
Total Expenses Men's and Women's Teams	10(4000)	(70.075)	1.040.005
	1,264,820	678,075	1,942,895
Coed	d Teams		
Varsity Teams	Amount Allocated		Total
	to Men	to Women	
Equestrian	764	15,277	16,041
Other Sports	3,384	50,756	54,140
Other Sports	3,384	50,756	54,140
Other Sports Total Expenses Coed Teams	3,384	50,756 66,033	54,140 70,181
Total Expenses Coed Teams			
Total Expenses Coed Teams	4,148	66,033	70,181
Total Expenses Coed Teams Grand Total Expenses	4,148	66,033	2,013,076

Not Allocated by Gender/Sport (Expenses not attributable to a particular sport or sports)

Grand Total Expenses

2,521,052

CAVEAT

Total Revenues - Men's, Women's and Coed Teams

Your total revenues must cover your total expenses.

Enter all revenues attributable to intercollegiate athletic activities. This includes revenues from appearance guarantees and options, an athletic conference, tournament or bowl games, concessions, contributions from alumni and others, institutional support, program advertising and sales, radio and television, royalties, signage and other sponsorships, sport camps, state or other government support, student activity fees, ticket and luxury box sales, and any other revenues attributable to intercollegiate athletic activities.

Report actual numbers, not budgeted or estimated numbers. Please do not round beyond the next dollar.

Varsity Team	Men's Teams	Women's Teams	Total
Basketball	126,958	125,376	252,334
Football	565,422		565,422
Baseball	131,860		131,860
Cross Country	7,121	4,459	11,580
Field Hockey		96,232	96,232
Golf	8,571		8,571
Lacrosse	146,340	84,507	230,847

https://surveys.ope.ed.gov/athletics/#/read-only-survey/211981/all?authToken=eyJhbGciOiJIUz11NiIsInR5cCl6lkpXVCJ9.eyJ1bmlxdWVfbmFtZSl6lk... 19/23

Soccer	103,142	82,964	186,106
Softball		104,692	104,692
Track and Field (Indoor)	21,483	39,828	61,311
Track and Field (Outdoor)	21,483	39,828	61,311
Volleyball		28,262	28,262
Wrestling	132,440	71,927	204,367
Total Revenues of all Sports, Except Football and Basketball,Combined (Men's and Women's Teams)	572,440	552,699	1,125,139
Total Revenues Men's and Women's Teams	1,264,820	678,075	1,942,895
Coed	Teams		
 Varsity Team	Amount Allocated to Men	Amount Allocated to Women	Total
Equestrian	764	15,277	16,041

Total Revenues Coed Teams

Other Sports

Grand Total Revenues

Total Revenues Men's, Women's and Coed Teams	1,268,968	744,108	2,013,076
		()

3,384

4,148

50,756

66,033

54,140

70,181

Not Allocated by Gender/Sport (Revenues not attributable

https://surveys.ope.ed.gov/athletics/#/read-only-survey/211981/all?authToken=eyJhbGciOiJIUzI1NiIsInR5cCI6IkpXVCJ9.eyJ1bmlxdWVfbmFtZSI6Ik... 20/23

Grand Total Revenues for all Teams (includes by team and not allocated by gender/sport)

CAVEAT

Summary - Men's, Women's and Coed Teams

Your Grand Total Revenues must be equal to or greater than your Grand Total Expenses or you will not be able to lock your survey.

		Men's Teams	Women's Teams	Coed Teams	Total	
1	Total of Head Coaches' Salaries	384,990	338,210	21,000	744,200	2°
2	<u>Total of Assistant Coaches'</u> <u>Salaries</u>	310,240	36,125	14,250	360,615	
3	<u>Total Salaries (Lines 1+2)</u>	695,230	374,335	35,250	1,104,815	
4	Athletically Related Student Aid	0	0	0	0	
5	Recruiting Expenses	27,261	20,581	4,151	51,993	
6	<u> Operating (Game-Day) Expenses</u>	284,850	152,207	13,561	450,618	
7	<u>Summary of Subset Expenses</u> (Lines 3+4+5+6)	1,007,341	547,123	52,962	1,607,426	
8	Total Expenses for Teams	1,264,820	678,075	70,181	2,013,076	

2,521,052

9	Total Expenses for Teams Minus	257,479	130,952	17,219	405,650
	<u> Subset Expenses (Line 8 – Line</u>				
	<u>Z)</u> .				
10	Not Allocated Expenses				507,976
11	<u>Grand Total Expenses (Lines</u>		÷		2,521,052
	<u>8+10)</u>				
12	<u>Total Revenues for Teams</u>	1,264,820	678,075	70,181	2,013,076
5 .ZZ					
13	Not Allocated Revenues				507,976
					0 504 050
14	Grand Total Revenues (Lines				2,521,052
	<u>12+13)</u>				
15		0	0	0	0
15	Total Revenues for Teams minus	0	0	0	U
	Total Expenses for Teams (Line				
	<u>12-Line 8)</u>				
16	Grand Total Revenues Minus				0
10					0
	<u>Grand Total Expenses (Line 14-</u> Line 11)				

To return to a data entry screen, click on the link in the Navigation Menu. To proceed to the Supplemental Information screen, click on the link in the Navigation Menu or click on the "Next" button on this screen.

Supplemental Information (optional)

This screen may be used to help the reader better understand the data you have provided, or to help a prospective student-athlete make an informed choice of an athletics program.

This information will be viewable on the EADA public website. Please do not include the names of individuals or write messages to the help desk.

To explain specific data entered on a previous screen, please use the caveat box on that screen.

https://surveys.ope.ed.gov/athletics/#/read-only-survey/211981/all?authToken=eyJhbGciOiJIUz11NiIsInR5cCl6lkpXVCJ9.eyJ1bmlxdWVfbmFtZSl6lk... 23/23